Series 663 Single Hung
Series 6621 Fixed • Series 6621G Fixed



3 7/8" Impact/Blast Grade Thermal Hung Window



CONFIGURATIONS

Single Hung • Fixed

The Series 663 single hung window retains all the characteristics of EFCO's other hung window products with the added benefits of an impact grade rating. This window product is approved for use in High Velocity Hurricane Zone (HVHZ) as large missile impact resistant. Florida Product Approval 14627.1.

Series 6621 and 6621G impact rated fixed windows can be used with Series 663 Impact Grade Single Hung. 6621 and 6621G windows are approved for use in High Velocity Hurricane Zone (HVHZ) areas and are large missile impact resistant.

Features Benefits

Thermal barrier in vent and frame	Enhances energy saving potential
	Improves U-Factor performance
Weather-stripped sash and sill	Provides superior air and water performance
Continuous interlock meeting rails	Improves air infiltration resistance
Automatic sash locks available	Increased convenience in operation
Anodized and painted finishes available	Multiple options to answer economic and aesthetic concerns
Snap in Grid (6621G only)	Removeable for glass cleaning and reglazing

Series 663 Single Hung Series 6621 Fixed • Series 6621G Fixed

EFCO

3 7/8" Impact/Blast Grade Thermal Hung Window

Main Frame Construction

The frames have a depth of 3 7/8" and are constructed of 6063-T6 aluminum alloy. The nominal material wall thickness for the frame is .080", and the sill has a minimum wall thickness of .094". Corners are of screw spline construction and sealed. See Illustration 1.

Sash Frame Construction

The sash consists of aluminum members with .080" nominal material wall thickness of 6063-T6 alloy. Corners are of screw spline construction and sealed. Dual weather-stripped, continuous interlock at the sash meeting rail(s) offers superior weathering and structural performance. See Illustration 2.

Weather Stripping

All sash are weather-stripped with FIN-SEAL® or equal. Two holes or slots per sash through the window frame facilitate weepage.

Screens

Screen frames are extruded 6063-T6 aluminum alloy. Screens are easily removed by retracting two plungers located on the interior face of the screen frame near the sill at each jamb. Full or half screens are available. 18×16 mesh screens are available in fiberglass and .011" diameter aluminum. 18×18 mesh screens are available in .009" diameter stainless steel.

Thermal Barrier

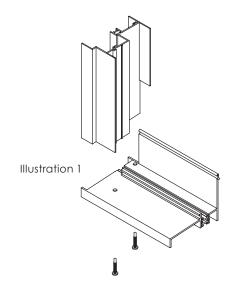
Sills are thermally isolated with two thermal struts, consisting of glass reinforced polyamide nylon, mechanically crimped in raceways extruded in the exterior and interior extrusions. All other frames and sash are thermally broken using the latest technology in two-part high density polyurethane. See Illustration 3.

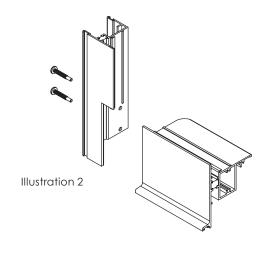
Hardware

Sweep locks, access controlled sweep locks, pole ring sweep locks, and keepers are of cast white bronze with a US25D finish. Automatic head and sill locks are fabricated of aluminum alloy and finished to match the window. Two types of balance systems are available. A spring loaded block and tackle balance rated Class 1 with a .70 MAF* ratio is standard. A high performance torsion spring and extension spring balance rated Class 5 with a .30 MAF* ratio is optional. EFCO reserves the right to substitute a higher performance balance as project conditions dictate, i.e., large, heavy sash requiring minimum operating force.

Glazing

Sash is inside glazed with an extruded aluminum screw applied glazing bead. Glazing of 9/16" to 1-1/8" can be accommodated. Series 6621 fixed frame windows accommodate glass or panels from 3/4" to 1 1/4" thick.





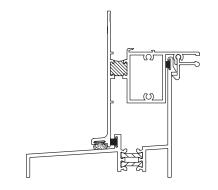


Illustration 3